

Year Ended June 30, 2008

Year Ended June 30, 2009

Year Ended June 30, 2010

Year Ended June 30, 2010

Operating Expenses by Function 09/10

■Instruction

■Research

■Academic

Services
Institutional

Support
Operation of
Plant
Scholarships

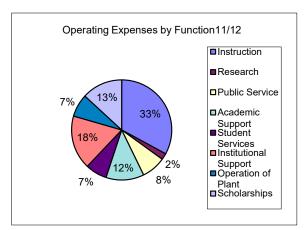
Support Student

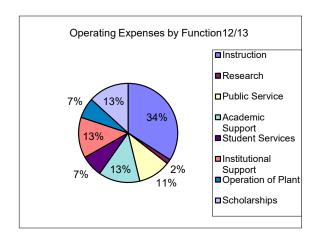
□Public Service

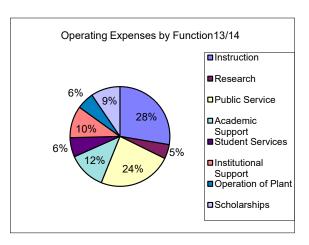
Year Ended June 30, 2011

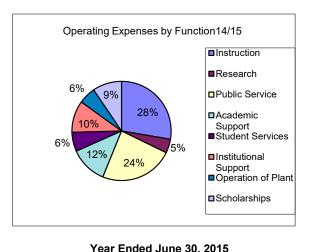
Year Ended June 30, 2008		Year Ended June 30, 2009		Year Ended June 30, 2010		Year Ended June 30, 2010		Year Ended June 30, 2011	
Functional Classification	Total	Functional Classification	Total	Functional Classification	Total	Functional Classification	Total	Functional Classification	Total
Instruction	44,186,622	Instruction	44,152,381	Instruction	47,444,402	Instruction	47,444,402	Instruction	47,623,026
Research	4,595,726	Research	4,162,513	Research	3,656,953	Research	3,656,953	Research	2,827,266
Public Service	8,660,317	Public Service	9,168,623	Public Service	9,593,758	Public Service	9,593,758	Public Service	10,745,339
Academic Support	14,239,682	Academic Support	15,281,475	Academic Support	15,326,075	Academic Support	15,326,075	Academic Support	17,116,510
Student Services	8,085,140	Student Services	7,928,716	Student Services	8,106,747	Student Services	8,106,747	Student Services	9,574,590
Institutional Support	20,476,013	Institutional Support	20,486,096	Institutional Support	28,945,456	Institutional Support	28,945,456	Institutional Support	26,586,601
Operation of Plant	10,521,411	Operation of Plant	9,832,117	Operation of Plant	10,003,295	Operation of Plant	10,003,295	Operation of Plant	10,426,634
Scholarships	12,036,891	Scholarships	12,985,429	Scholarships	18,856,407	Scholarships	18,856,407	Scholarships	20,015,580
Subtotal	122,801,802	Subtotal	123,997,350	Subtotal	141,933,093	Subtotal	141,933,093	Subtotal	144,915,546
Auxiliary Enterprises	9,829,851	Auxiliary Enterprises	8,317,071	Auxiliary Enterprises	8,671,972	Auxiliary Enterprises	8,671,972	Auxiliary Enterprises	10,832,260
Depreciation	9,414,418	Depreciation	8,874,836	Depreciation	8,841,237	Depreciation	8,841,237	Depreciation	9,575,434
Loan Expenses	0	Loan Expenses	2,848	Loan Expenses	0	Loan Expenses	0	Loan Expenses	86,087
FL Great Northwest Sub-contract ¹	4,000,000								
Operating Expenses per FS	146,046,071	Operating Expenses per FS	141,192,105	Operating Expenses per FS	159,446,302	Operating Expenses per FS	159,446,302	Operating Expenses per FS	165,409,327
			· · ·			. 5		. 5	

¹ This amount deducted from Institutional Support as an atypical transaction.









Year Ended June 30, 2012

Year Ended June 30, 2013

Year Ended June 30, 2014

Year Ended June 30, 2014

Operating Expenses by Function13/14

■Instruction

■Research

■Academic

■Institutional

■Scholarships

Support Operation of Plant

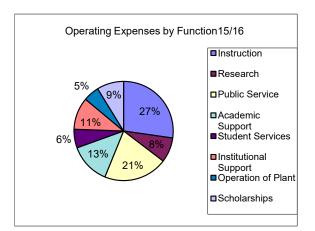
□Public Service

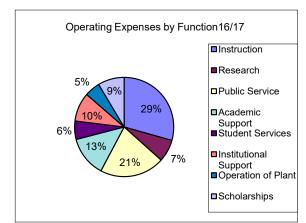
Support

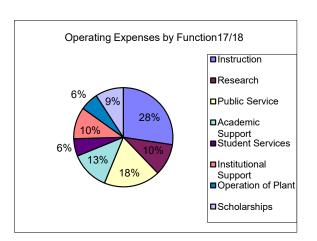
Student Services

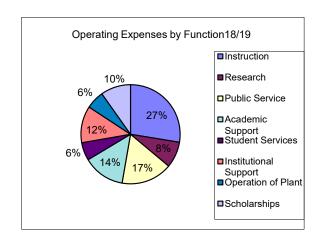
Υ	ear	Ende	ed .	June	30,	20	15
---	-----	------	------	------	-----	----	----

rear Enaca danc 30, 2312		rear Ended bulle 50, 2010		rear Enaca varie 00, 2014		rear Ended balle 50, 2014		Tear Ended balle 50, 2015	
Functional Classification	Total								
Instruction Research Public Service Academic Support Student Services Institutional Support Operation of Plant Scholarships	47,642,288 2,990,061 11,308,493 17,751,324 10,162,597 25,182,285 10,697,079 19,050,520	Instruction Research Public Service Academic Support Student Services Institutional Support Operation of Plant Scholarships	51,635,974 2,354,370 16,175,027 20,505,141 10,697,988 20,113,871 10,149,615 20,059,307	Instruction Research Public Service Academic Support Student Services Institutional Support Operation of Plant Scholarships	53,723,128 7,123,660 16,805,737 21,980,762 12,073,881 19,083,869 11,604,583 21,329,494	Instruction Research Public Service Academic Support Student Services Institutional Support Operation of Plant Scholarships	53,723,128 7,123,660 16,805,737 21,980,762 12,073,881 19,083,869 11,604,583 21,329,494	Instruction Research Public Service Academic Support Student Services Institutional Support Operation of Plant Scholarships	53,113,184 8,802,532 45,865,352 23,361,614 12,057,794 19,784,764 10,739,307 18,217,167
Subtotal Auxiliary Enterprises Depreciation Loan Expenses	144,784,647 11,685,369 7,750,295 0	Subtotal Auxiliary Enterprises Depreciation Loan Expenses	151,691,293 12,880,202 7,621,357 0	Subtotal Auxiliary Enterprises Depreciation Loan Expenses	163,725,114 16,030,680 8,421,459 0	Subtotal Auxiliary Enterprises Depreciation Loan Expenses	163,725,114 16,030,680 8,421,459 0	Subtotal Auxiliary Enterprises Depreciation Loan Expenses	191,941,714 17,457,201 8,672,668 0
Operating Expenses per FS	164,220,311	Operating Expenses per FS	172,192,852	Operating Expenses per FS	188,177,253	Operating Expenses per FS	188,177,253	Operating Expenses per FS	218,071,583









Year Ended June 30, 2016

Year Ended June 30, 2017

Year Ended June 30, 2018

Year Ended June 30, 2018

Operating Expenses by Function17/18

■Instruction

■Research

■Academic

■Institutional

Scholarships

□Public Service

Support

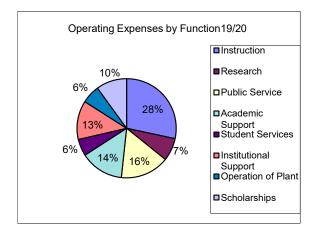
Student Services

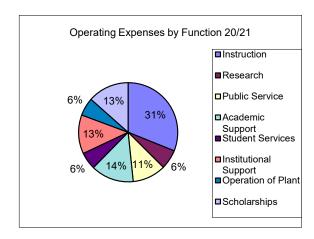
Support

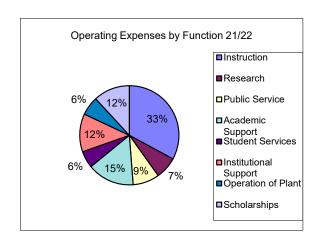
Operation of Plant

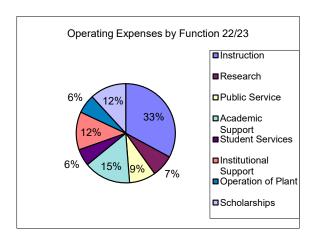
Year Ended June 30, 2019

Instruction Research Public Service Academic Support Student Services Institutional Support	62,110,931 15,355,033 44,728,482 27,855,242 12,614,715 19,960,598	Instruction Research Public Service Academic Support Student Services	64,757,370 24,608,809 43,385,411 29,758,403 13,501,475	Instruction Research Public Service Academic Support Student Services	64,757,370 24,608,809 43,385,411 29,758,403	Instruction Research Public Service Academic Support	63,238,087 19,532,895 38,067,796 31,264,093
Public Service Academic Support Student Services	44,728,482 27,855,242 12,614,715	Public Service Academic Support Student Services	43,385,411 29,758,403 13,501,475	Public Service Academic Support	43,385,411 29,758,403	Public Service	38,067,796
Academic Support Student Services	27,855,242 12,614,715	Academic Support Student Services	29,758,403 13,501,475	Academic Support	29,758,403		, ,
Student Services	12,614,715	Student Services	13,501,475	• •		Academic Support	24 264 002
	12,614,715		13,501,475	Student Services			31,204,093
Institutional Support	19,960,598	Institutional Compant	The state of the s		13,501,475	Student Services	13,431,429
• •		Institutional Support	24,343,967	Institutional Support	24,343,967	Institutional Support	27,445,180
Operation of Plant	10,711,331	Operation of Plant		Operation of Plant	14,107,341	Operation of Plant	13,656,509
Scholarships	18,124,250	Scholarships	21,682,341	Scholarships	21,682,341	Scholarships	22,448,242
Subtotal	211,460,582	Subtotal	236,145,117	Subtotal	236,145,117	Subtotal	229,084,231
Auxiliary Enterprises	17,675,701	Auxiliary Enterprises	16,699,752	Auxiliary Enterprises	16,699,752	Auxiliary Enterprises	18,376,810
Depreciation	9,236,697	Depreciation	9,047,832	Depreciation	9,047,832	Depreciation	9,483,214
Loan Expenses	8,307	Loan Expenses	1,294,713	Loan Expenses	1,294,713	Loan Expenses	272,729
Operating Expenses per FS	238,381,287	Operating Expenses per FS	263,187,414	Operating Expenses per FS	263,187,414	Operating Expenses per FS	257,216,984
	Scholarships Subtotal Auxiliary Enterprises Depreciation Loan Expenses	Scholarships 18,124,250 Subtotal 211,460,582 Auxiliary Enterprises 17,675,701 Depreciation 9,236,697 Loan Expenses 8,307	Scholarships 18,124,250 Scholarships Subtotal 211,460,582 Subtotal Auxiliary Enterprises Depreciation Loan Expenses 18,124,250 Scholarships Subtotal Auxiliary Enterprises Depreciation Subtotal Auxiliary Enterprises Depreciation Loan Expenses 8,307 Loan Expenses	Scholarships 18,124,250 Scholarships 21,682,341 Subtotal 211,460,582 Subtotal 236,145,117 Auxiliary Enterprises 17,675,701 Auxiliary Enterprises 16,699,752 Depreciation 9,236,697 Depreciation 9,047,832 Loan Expenses 8,307 Loan Expenses 1,294,713	Scholarships 18,124,250 Scholarships 21,682,341 Scholarships Subtotal 211,460,582 Subtotal 236,145,117 Subtotal Auxiliary Enterprises 17,675,701 Auxiliary Enterprises 16,699,752 Auxiliary Enterprises Depreciation 9,236,697 Depreciation 9,047,832 Depreciation Loan Expenses 8,307 Loan Expenses 1,294,713 Loan Expenses	Scholarships 18,124,250 Scholarships 21,682,341 Scholarships 21,682,341 Subtotal 211,460,582 Subtotal 236,145,117 Subtotal 236,145,117 Auxiliary Enterprises 17,675,701 Auxiliary Enterprises 16,699,752 Auxiliary Enterprises 16,699,752 Depreciation 9,236,697 Depreciation 9,047,832 Depreciation 9,047,832 Loan Expenses 8,307 Loan Expenses 1,294,713 Loan Expenses 1,294,713	Scholarships 18,124,250 Scholarships 21,682,341 Scholarships 21,682,341 Scholarships 21,682,341 Scholarships Subtotal 211,460,582 Subtotal 236,145,117 Subtotal 236,145,117 Subtotal 236,145,117 Subtotal Auxiliary Enterprises 17,675,701 Auxiliary Enterprises 16,699,752 Auxiliary Enterprises 16,699,752 Auxiliary Enterprises 16,699,752 Depreciation 9,047,832 Depreciation 9,047,832 Depreciation 1,294,713 Loan Expenses 1,294,713 Loan Expenses









Year Ended June 30, 2020

Year Ended June 30, 2021

Year Ended June 30, 2022

Year Ended June 30, 2023

			-,		-,		
Functional Classification	Total						
Instruction	67,326,859	Instruction	66,004,812	Instruction	59,354,838	Instruction	65,612,211
Research	17,600,068	Research	13,613,011	Research	11,474,067	Research	14,410,262
Public Service	37,782,981	Public Service	23,099,158	Public Service	20,533,285	Public Service	17,236,256
Academic Support	33,472,080	Academic Support	29,730,491	Academic Support	27,054,349	Academic Support	30,453,066
Student Services	13,014,867	Student Services	11,906,922	Student Services	9,618,737	Student Services	10,971,594
Institutional Support	30,025,841	Institutional Support	26,858,386	Institutional Support	28,654,685	Institutional Support	24,667,520
Operation of Plant	14,226,332	Operation of Plant	12,507,338	Operation of Plant	10,892,296	Operation of Plant	12,279,657
Scholarships	23,720,569	Scholarships	28,586,665	Scholarships	36,284,190	Scholarships	23,677,684
Subtotal	237,169,597	Subtotal	212,306,783	Subtotal	203,866,447	Subtotal	199,308,250
Auxiliary Enterprises	21,831,297	Auxiliary Enterprises	21,884,904	Auxiliary Enterprises	19,274,146	Auxiliary Enterprises	22,090,900
Depreciation	9,856,944	Depreciation	9,600,777	Depreciation	9,702,047	Depreciation	11,816,525
Loan Expenses	18,827	Loan Expenses	10,082	Loan Expenses	0	Loan Expenses	0
Operating Expenses per FS	268,876,665	Operating Expenses per FS	243,802,546	Operating Expenses per FS	232,842,640	Operating Expenses per FS	233,215,675